Tuition, Fees, Allocations and Salary & Wage Administration Policy April 18, 2017

Shelley C. Nickel, Executive Vice Chancellor for Strategy and Fiscal Affairs **Tracey Cook**, Associate Vice Chancellor for Fiscal Affairs/Budget Director **Susan Ridley**, Associate Vice Chancellor for Fiscal Affairs/Finance Director



APPROVAL ITEMS

- 1. Fiscal Year 2017 Amended Budget
- 2. Fiscal Year 2018 Tuition
- 3. Fiscal Year 2018 Mandatory Fees
- 4. Fiscal Year 2018 Elective Fees and Special Charges
- 5. Fiscal Year 2018 Budget Allocations

Fiscal Year 2017 Amended (HB43)

Total FY 2017 Original Budget

\$ 2,145,702,074

GCSU: Establish GA Center for Early Language & \$2,364,857

Georgia Archives: One-time funds to relocate Records

Center 1,500,000

Other 3,400,491

Net Change to FY17 Amended \$7,265,348

Total FY 2017 Amended Budget \$ 2,152,967,422



Approval Item #1

Recommended: That the Board approve the allocation of state appropriations for the FY 2017 Amended Budget

Agenda

APPROVAL ITEMS

- 1. Fiscal Year 2017 Amended Budget
- 2. Fiscal Year 2018 Tuition (Undergraduate, Graduate, Online)
- 3. Fiscal Year 2018 Mandatory Fees
- 4. Fiscal Year 2018 Elective Fees and Special Charges
- 5. Fiscal Year 2018 Budget Allocations
- 6. Fiscal Year 2018 Salary and Wage Administration Policy

INFORMATION ITEM

7. Fiscal Year 2018 Housing and Food Service Fees



Tuition Considerations

- ‡ Balancing Quality Instru ction and Affordability
 - ± USG moved from 7th lowest to 6th lowest among 4-year institutions in the Southern Regional Education Board (SREB) states in FY16
 - ± Over the past five years, USG kept tu ition increases at an average of 2.4%
- ‡ Funding Formula Envisions Shared Cost Approach
 - **±** State Fund/Tuition Partnership
- ‡ Resources Needed to Main tain Quality Instruction
 - ± Faculty, Student Support Staff, Technology and Other Operating Expenditures



Public <u>Four-Year Colleges</u> and Universities Annual Tuition and Required Fees for <u>In-State Undergraduates</u>, 2015-2016

SREB states

Virginia

South Carolina

Delaware

Alabama

Kentucky

Maryland

Tennessee

Texas

Arkansas

Louisiana

Georgia

West Virginia

Mississippi

North Carolina

Florida

Oklahoma

" ó U í í óGeorgia now has the 6 th lowest tuition/fees among SREB states

Tuition Considerations

‡ Balancing Quality Instru ction and Affordability

 \pm



Undergraduate Tuition – Appendix IIA

- ‡ Recommend a 2% Increase for All USG Institutions (\$27 to \$98 per semester)
- ‡ Impact on Full-Time, In-State Students (per semester):
 - ‡ Research Universities \$51 to \$98
 - ‡Regional Universities \$52 to \$53
 - ‡ State Universities \$27 to \$72
 - ‡State Colleges \$27 to \$38
- ‡ Percent Increases Apply to In-State and Out-of-State Students




Graduate Tuition - Appendix IIB

- ‡19 of 28 institutions offer graduate programs
- ‡11 institutions did not request an increase graduate tuition rates
- ‡Recommend that increases are limited to 2.5% for the upcoming year, with few exceptions for professional programs at GTECH and GSU
- ‡Establish tuition rate for new DNP Nurse Anesthesia Program at Augusta University



Distance Learning (Online)Tuition Appendix IIC



‡FY 2017 Rates Frozen for FY 2018 (0% increase)

‡KSU and UNG requested a reduction to FY 2018 rates

#



•				

Agenda

APPROVAL ITEMS

- 1. Fiscal Year 2017 Amended Budget
- 2. Fiscal Year 2018 Tuition
- 3. Fiscal Year 2018 Mandatory Fees
- 4. Fiscal Year 2018 Elective Fees and Special Charges
- 5. Fiscal Year 2018 Budget Allocations
- 6. Fiscal Year 2018 Salary and Wage Administration Policy

INFORMATION ITEM

7. Fiscal Year 2018 Housing and Food Service Fees



Elective Fees and Special Fees Requiring Board Approval

- ‡ Several changes have been made to Board policy to increase review and oversight of certain elective fees and special charges
 - ± ensure that fees charged to all stud ents within a particular course are necessary and provide a direct and additional benefit
 - ±specific degree program require Board approval
- ‡ Course fees and degree program f ees are not intended to supplant tuition



Elective Fees and Special Charges

- ‡ The majority of elective fees and special charges will continue to be set at the institution level at the discretion of the President
- ‡ Appendix IIIB includes the list of fees recommended for continuation
- ‡ Page 9 of the agenda includes the list of fees recommended for discontinuation
- ‡ Some institutions did not request the continuation of existing fees
- ‡ Elective fees and special charges will be reviewed on an annual basis to determine use, effectiveness and appropriateness for continuation



Agenda Item #4

Pursuant to Board Policy 7.3.2.2

Recommended: That the Board approve the fiscal year 2018 elective fees and special charges being recommended for continuation as outlined in Appendix IIIB

Agenda

APPROVAL ITEMS

- 1. Fiscal Year 2017 Amended Budget
- 2. Fiscal Year 2018 Tuition
- 3. Fiscal Year 2018 Mandatory Fees
- 4. Fiscal Year 2018 Elective Fees and Special Charges
- 5. Fiscal Year 2018 Budget Allocations
- 6. Fiscal Year 2018 Salary and Wage Administration Policy

INFORMATION ITEM

7. Fiscal Year 2018 Housing and Food Service Fees



Univers

FY 2018 State Funds Budget

FY 2017 State Funds Budget

\$ 2,145,702,074

Formula Enrollment Growth 66,695,501

Maintenance and Operation Fund s for New Facilities 3,425,181

Health Insurance, Retiree Health and Life Benefits 9,968,494





FY 2018 Capital Budget

Major Repair and Renovation

Equipment (6 Projects)

Construction (6 Projects)

Planning and Design (5 Projects)

Other Capital Outlay(3 Projects)

Small Capital Projects (9 Projects)

Georgia Public Libraries

Total – USG Capital Budget

\$ 50,000,000 9,200,000

116,900,000


16,100,000

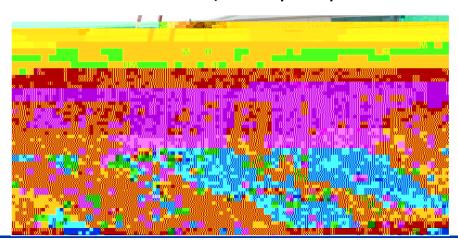
14,795,000

36,000,000

13,875,000

\$ 256,870,000







State Funds Allocation Strategy

- ‡ Chancellor Budget Hearings with all institutions
- ‡ \$66.7 million provided in new funding for enrollment (Academic year 2016 over 2015)
 - ± Allocations address 21 institutions with enrollment increases and 7 institutions with enrollment declines
 - ± Strategy/Method:
 - ‡ Enrollment gains honored to fullest extent possible
 - ‡ Enrollment declines implemented on a case-by-case basis
- # Merit funds allocated in proportion to salary
- ‡ M&O allocated based on square footage
- ‡ Health and retirement be nefits follow personnel
- ‡ Other operating and capital funds based on legislative intent



Agenda Item #5

Recommended: That the Board approve the allocation of state appropriations for FY 2018 among inst itutions and operating units as outlined in Appendix IV

Recommended: That the Board approve the FY 2018 Capital Budget totaling \$256,870,000 as outlined in Appendix V

All allocations are pending signature of House Bill (HB) 44 by the Governor.

Agenda

APPROVAL ITEMS

- 1. Fiscal Year 2017 Amended Budget
- 2. Fiscal Year 2018 Tuition
- 3. Fiscal Year 2018 Mandatory Fees
- 4. Fiscal Year 2018 Elective Fees and Special Charges
- 5. Fiscal Year 2018 Budget Allocations
- 6. Fiscal Year 2018 Salary and Wage Administration Policy

INFORMATION ITEM

7. Fiscal Year 2018 Housing and Food Service Fees



Salary and Wage Administration



- ‡\$43.0 Million in state funds for merit-based pay adjustments
- ‡ Salary increases awarded based on merit, special focus on teaching faculty
- ‡ Across the board increases are not permitted.
- ‡ Range 0% to 4% (Exceptions must be <u>pre-approved</u> by Chancellor)
- ‡ Other appropriate fund sources may be utilized to address Market and Compression Issues and Promotions and Reclassifications





Agenda Item #6

Recommended: That the Board approve the fiscal year 2018 salary and wage administration policy for the University System of Georgia

Agenda

APPROVAL ITEMS

- 1. Fiscal Year 2017 Amended Budget
- 2. Fiscal Year 2018 Tuition
- 3. Fiscal Year 2018 Mandatory Fees
- 4. Fiscal Year 2018 Elective Fees and Special Charges
- 5. Fiscal Year 2018 Budget Allocations
- 6. Fiscal Year 2018 Salary and Wage Administration Policy

INFORMATION ITEM

7. Fiscal Year 2018 Housing and Food Service Fees





Housing and Dining Rates

- ‡55% of total cost of attendan ce for residential students
- ‡ System average = \$8,243 per year for residential students

